Solar-like differential rotation and equatorward migration in a convective dynamo with a coronal envelope

J. Warnecke^{1,2}, P. J. Käpylä^{1,3}, M. J. Mantere^{3,4}, and A. Brandenburg^{1,2}

¹NORDITA, KTH Royal Institute of Technology and Stockholm University, Roslagstullsbacken 23, SE-10691 Stockholm, Sweden, email: joern@nordita.org ²Department of Astronomy, Stockholm University, SE-10691 Stockholm, Sweden ³ Department of Physics, PO BOX 64, FI-00014 Helsinki University, Finland ⁴Department of Information and Computer Science, Aalto University, PO Box 15400, FI-00076 Aalto, Finland

Abstract. We present results of convective turbulent dynamo simulations including a coronal layer in a spherical wedge. We find an equatorward migration of the radial and azimuthal fields similar to the behavior of sunspots during the solar cycle. The migration of the field coexist with a spoke-like differential rotation and anti-solar (clockwise) meridional circulation. Even though the migration extends over the whole convection zone, the mechanism causing this is not yet fully understood.

Keywords. MHD, Sun: magnetic fields, Sun: activity, Sun: rotation, turbulence

1. Introduction

The Sun shows an activity cycle with a period of eleven years, which is manifested by sunspots occurring on the solar disk. Every eleven years the number of sunspots has a maximum and around five years later a minimum. With each cycle the polarity of the global magnetic field changes sign and gives rise to the 22 years Hale cycle. The occurrence of sunspots does not only vary with time, but it also shows a strong latitudinal dependence. During solar minimum, the sunspots are more likely to emerge at higher latitudes and during the maximum at lower latitudes, close to the equator. This observed feature corresponds to an equatorward migration of the magnetic activity belt causing the sunspots. Producing the cyclic behavior in numerical simulations is challenging. Either one neglects important backreaction of the magnetic field on the fluid motions and solves the problem in a kinematic mean-field approach with widely varying parameterizations for the small scales (e.g. Dikpati & Charbonneau 1999; Käpylä et al. 2006; Kitchatinov & Olemskov 2012) or one uses direct numerical simulations (DNS) with orders of magnitudes too high viscosity and diffusivity, and too low stratification of density and temperature (e.g. Brun et al. 2004; Ghizaru et al. 2010; Käpylä et al. 2010). The kinematic mean-field approach seems to be successful in reproducing observed features of the Sun. However, whether solar activity is generated by a distributed turbulent dynamo throughout the convection zone or in a thin layer below the convection zone is still very much under debate and cannot be answered just by mean-field modeling. It has turned out to be much more challenging to obtain solar-like magnetic activity from DNS or large-eddy simulations: models either show only weak mean fields (Brun et al. 2004), strong quasi-steady large-scale fields (Brown et al. 2010), cycles but no migration (Ghizaru et al. 2010), or cycles and poleward migration (Gilman 1983; Käpylä

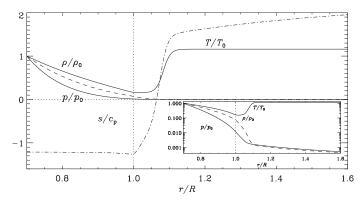


Figure 1. Overview of the stratification. The normalized density ρ/ρ_0 , pressure p/p_0 , temperature T/T_0 are plotted together with the specific entropy s/c_p over the radius. The inset in logarithmic scale emphasizes the steep decrease of the pressure and density in the coronal layer.

et al. 2010; Brown et al. 2011). Recently Käpylä et al. (2012) were able to reproduce an equatorward migration of the azimuthal and radial magnetic fields for the first time using direct numerical simulation of a convective dynamo.

Another important observed feature of the Sun is its differential rotation. It is broadly believed that the solar differential rotation is an important ingredient in the solar dynamo. In the kinematic models the differential rotation profile is used as an input parameter. Beside mean-field models (e.g. Kitchatinov & Rüdiger 1999), a solar-like differential rotation profile has not yet been self-consistently obtained in direct numerical simulations. Often the rotation profile is solar-like in the sense that the equator rotates faster than the poles (e.g. Brun et al. 2004; Käpylä et al. 2011), but the angular velocity is constant on cylinders due to the Taylor-Proudman balance. Spoke-like rotation has not been seen unless a latitudinal temperature gradient is imposed at the base of the convection zone (Miesch et al. 2006).

In the following work, we present the results of a two-layer model, which combines a convection zone with a coronal layer. The model was originally developed to investigate coronal ejections generated by a dynamo underneath the surface and the helicity flux due to the coronal envelope and the ejections, see Warnecke & Brandenburg (2010) and Warnecke et al. (2011, 2012a,b) for details. In this work we focus on the magnetic and fluid properties in the convection zone. The dynamics of coronal ejections will be discussed in a followup paper.

2. The model

We use a similar setup as in Warnecke et al. (2012b), which we improve in two respects. Firstly, we apply more solar-like temperature and density profiles for the coronal layer. In the earlier work, the temperature in the corona was constant and identical with that in the photosphere. Now, we let the temperature rise above the surface reaching a constant value at a radius of r = 1.1 R, where R is the solar radius. The coronal temperature is 1.2 times larger than that at the base of the convection zone. In Figure 1 the radial profiles of density, temperature, pressure, and entropy are shown from the saturated stage of the simulation. The entropy is negative in the convection zone with a negative slope. Close to the surface (r = R) the gradient changes sign resulting in positive values above r = 1.05 R. The density decreases exponentially in the corona (r > R). In the convection zone (0.7R < r < R) the stratification is initially isentropic. This results in a density difference $\rho_0/\rho_s = 14$ in the convection zone and $\rho_0/\rho_t = 2.3 \cdot 10^3$ in the entire domain, where $\rho_0 = \rho(r = 0.7 R)$, $\rho_s = \rho(r = R)$ and $\rho_t = \rho(r = 1.6 R)$. The other improvement

is to use a turbulent heat conductivity χ_t in the entropy equation (2.4) to model the unresolved heat conductivity. Similar subgrid-scale models have also been used by e.g. Brun *et al.* (2004) and Käpylä *et al.* (2011) to significantly increase energy transport due to the convective flux. We apply a constant value of χ_t , which is similar to the molecular viscosity ν , in the interval of $0.75R \leqslant r \leqslant 0.97R$, and tends smoothly to zero above and below

We use a spherical wedge extending from r = 0.7 R to r = 1.6 R in radial direction, from $\theta = 15^{\circ}$ to 165° in colatitude, and from $\phi = 0^{\circ}$ to 90° in azimuthal direction. We solve the following equations of compressible magnetohydrodynamics:

$$\frac{\partial \mathbf{A}}{\partial t} = \mathbf{u} \times \mathbf{B} + \eta \nabla^2 \mathbf{A},\tag{2.1}$$

$$\frac{\mathrm{D}\ln\rho}{\mathrm{D}t} = -\boldsymbol{\nabla}\cdot\boldsymbol{u},\tag{2.2}$$

$$\frac{\mathrm{D}\boldsymbol{u}}{\mathrm{D}t} = \boldsymbol{g} - 2\boldsymbol{\Omega} \times \boldsymbol{u} + \frac{1}{\rho} \left(\boldsymbol{J} \times \boldsymbol{B} - \boldsymbol{\nabla} p + \boldsymbol{\nabla} \cdot 2\nu \rho \boldsymbol{S} \right)$$
 (2.3)

$$T\frac{\mathrm{D}s}{\mathrm{D}t} = \frac{1}{\rho} \nabla \cdot (K \nabla T + \chi_{\mathrm{t}} \rho T \nabla s) + 2\nu \mathbf{S}^{2} + \frac{\mu_{0} \eta}{\rho} \mathbf{J}^{2} - \Gamma_{\mathrm{cool}}(r), \tag{2.4}$$

where magnetic field is expressed by $B = \nabla \times A$, where A is the vector potential, and η is the magnetic diffusivity. Furthermore, \boldsymbol{u} is the velocity, ρ is the density and $g = -GMr/r^3$ is the gravitational acceleration. The Coriolis and Lorentz forces are given by $2\Omega \times u$ and $J \times B$, respectively, where Ω is the angular velocity and J $\mu_0^{-1} \nabla \times B$ is the current density. **S** is the traceless rate-of-strain tensor and ν is the kinematic viscosity. The energy conservation equation is solved in terms of the specific entropy s. We include radiative transport in term of the diffusion approximation with heat conductivity K and model the unresolved turbulent transport with χ_t . The fluid obeys the ideal gas law, $p = (\gamma - 1)\rho e$, where $\gamma = c_p/c_v = 5/3$ is the ratio of specific heats at constant pressure and constant volume, respectively, and $e = c_v T$ is the internal energy density, which defines the temperature T. The third and fourth terms on the rhs of Equation (2.4) describe viscous and Ohmic heating. The radial cooling function $\Gamma_{\rm cool}(r) = \Gamma_0 \left(c_{\rm s}^2 - c_{s0}^2(r)/c_{s0}^2(r)\right)$ is defined such that it cools/heats the corona towards a predefined temperature profile $c_{s0}(r)$, which is plotted in Figure 1. As an initial condition we use a stratification profile similar to that plotted in Figure 1 and a weak, random, Gaussian-distributed seed magnetic field in the convection zone.

We apply periodic boundary conditions in the azimuthal direction. For the velocity field we use stress-free conditions on all other boundaries. For the magnetic field we use a perfect conductor boundary condition at the $r=0.7\,R$ and both θ boundaries; at the $r=1.6\,R$ boundary be apply a vertical-field condition. The heat flux through the lower $(r=0.7\,R)$ boundary is held constant and the temperature at the top is fixed.

We employ the Pencil Code†, which uses sixth-order centered finite differences in space and a third-order Runge-Kutta scheme in time; see Mitra et al. (2009) for the extension to spherical coordinates.

3. Results

For this preliminary work we consider a single simulation, which is defined by the following properties: the Coriolis number $\text{Co} = 2\Omega/u_{\text{rms}}k_{\text{f}}$ is 14, the Reynolds number $\text{Re} = u_{\text{rms}}/\nu k_{\text{f}}$ is 20, and the magnetic Prandtl number $\text{Pr}_M = \nu/\eta = 1$. Here k_{f} is the wavenumber of the energy carrying scales and is defined as $k_{\text{f}}R = 21$, and $u_{\text{rms}} = \sqrt{3/2\langle u_r^2 + u_\theta^2 \rangle}$ is the rms velocity at radius $r = 0.84\,R$.

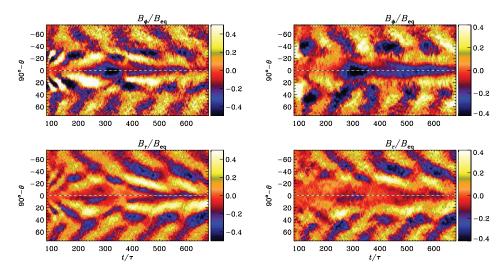
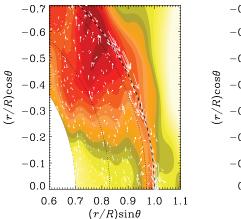


Figure 2. Variation of the magnetic field in the convection zone. The azimuthal mean magnetic field \overline{B}_{ϕ} and the radial mean magnetic field \overline{B}_{r} is shown at radius of $r=0.97\,R$ (left panel) and $r=0.84\,R$ (right). Dark blue shades represent negative and light yellow positive values. The dashed horizontal lines show the location of the equator at $\theta=\pi/2$. The magnetic field is normalized by the equipartition value $B_{\rm eq}$.

Below the surface (r < R) the domain is convectively unstable. The resulting convective motions drive a turbulent dynamo and generate a large-scale magnetic field. The rms magnetic field $B_{\rm rms}$ in the convection zone reaches 0.38 times the equipartition field $B_{\rm eq} =$ $\sqrt{\mu_0 \langle \bar{\rho} u_{\rm rms}^2 \rangle_{r=0.84 \, R}}$. In Figure 2 we plot the azimuthally averaged (in the following mean) radial and azimuthal magnetic fields as functions of time in terms of the turnover time $\tau = u_{\rm rms} k_{\rm f}$. Effectively τ is an eddy turnover time, which varies between a few minutes and more than a month in the solar convection zone, depending on the depth. In the kinematic regime, the magnetic field pattern shows a cyclic poleward migration close to the surface (r = 0.97 R) for the azimuthal \overline{B}_{ϕ} and radial fields \overline{B}_{r} at lower latitudes. The period is short, only a few tens t/τ . In the non-linear regime, a new pattern is developing: equatorward migration starting at high latitudes overcomes the poleward migration at low latitudes. This equatorward migration shows a longer period of 100-200 t/τ . Additionally the pattern is not only visible near the surface, as it penetrates into the convection zone as shown in the left panel of Figure 2. The pattern does not look as regular as in Käpylä et al. (2012), which can be explained by the interaction of the corona and convection zone.

Initially the interior rotation profile is constant in cylinders with a positive gradient of angular velocity at low latitudes. In the hydrodynamic state, affected by rotation, the convective turbulence re-shapes the rotation profile within the convection zone, while in the convectively stable coronal layer only viscosity is at play. After a dynamically important magnetic field has been generated by the dynamo action, it influences the rotation as well. In the corona, where the density is much lower than in the convection zone, the Lorentz force can dominate over the Coriolis force, see Equation (2.4), and have a greater influence on the angular velocity. In our simulation the velocities in the corona saturate not before $t/\tau=660$.

The differential rotation profile is solar-like, see Figure 3. The equator rotates faster than the poles and the contours of constant rotation show a *spoke-like* pattern—especially at low latitudes. This is the first time a spoke-like profile has been found in DNS in combination with equatorward migration. Käpylä *et al.* (2012), whose setup is similar to ours in the convection zone, found that the contours of constant rotation are



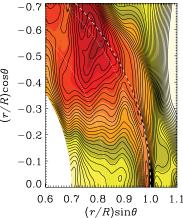


Figure 3. Meridional circulation and differential rotation zoomed in the northern hemisphere in the convection zone. Left panel: differential mean rotation profiles $\overline{\Omega}(r,\theta)/\Omega_0 = \overline{u}_\phi/(r\sin\theta) + 1$ overplotted with the poloidal velocity $\overline{u}_p = \overline{u}_r + \overline{u}_\theta$ in white arrows. Right panel: the same as left, but without the poloidal velocity and emphasizing the mean differential rotation contours. The white-black dashed line indicates the surface (r=R).

significantly more cylindrical at similarly high Coriolis numbers. This could be due to the interaction between the coronal layer and the convection zone. There might be even an indication of a surface shear layer at latitudes $\theta \leqslant \pi/3$. The meridional circulation shows a clockwise pattern–in contrast to the Sun. Instead of a poleward flow near the surface, as in the Sun, the flow is equatorward. This might be one possible explanation for the equatorward migration of the magnetic field. The field would then be dragged along with the fluid motion to the equator. But the magnetic field shows an equatorward migration throughout the convection zone, and the anti-solar meridional circulation seems to be shallow with a return flow in the middle of the convection zone. In our simulation the meridional circulation seems not to have a connection with the equatorward migration and the generation of the field.

Another possible explanation of the equatorward migration can be the profile of the effective α which likely generates the mean magnetic field \overline{B} . α has two contributions

$$\alpha = \alpha_{k} + \alpha_{m} = -\frac{1}{3}\tau_{c}\overline{\boldsymbol{\omega}\cdot\boldsymbol{u}} + \frac{1}{3}\tau_{c}\overline{\boldsymbol{j}\cdot\boldsymbol{b}}/\overline{\rho}.$$
 (3.1)

proportional to the kinetic helicity density $\overline{\boldsymbol{\omega} \cdot \boldsymbol{u}}$ and the magnetic helicity density $\boldsymbol{j} \cdot \boldsymbol{b}/\overline{\rho}$, respectively, and where τ_c is a correlation time of the turbulence and can be expressed by the eddy turnover time τ . In Figure 4, we show the two contribution as functions of radius r for two latitudes. In the convection zone α is dominated by the kinetic contribution and is influenced by $\alpha_{\rm m}$ only close to the surface. One reason behind the equatorward migration could be the different values of α at different latitudes. We observe a tendency for the α effect to have larger values at higher latitudes. The latitudinal profile of α could cause the mean field to migrate towards the equator. This has to be verified by comparison with simulations which show a poleward migration.

4. Conclusions

In summary, we use a two-layer model that combines self-consistent convective dynamo action with a coronal layer, resulting in equatorward migration of the mean magnetic field. A solar-like rotation profile with spoke-like contours at low latitudes is generated. This is different from recent results of Käpylä et al. (2012) with a similar model, but

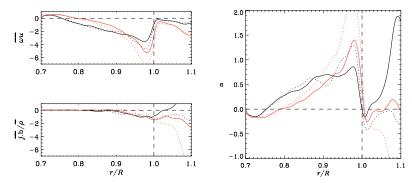


Figure 4. Left panel: The two contributions to α plotted as functions of the radius r. Upper left panel: kinetic helicity density $\overline{\boldsymbol{\omega}\cdot\boldsymbol{u}}$ for two latitudes: $\theta=70^\circ$ (black line) and $\theta=50^\circ$ (red line). Lower left panel: current helicity density $\overline{\boldsymbol{j}\cdot\boldsymbol{b}}/\overline{\rho}$ at $\theta=70^\circ$ (black line) and $\theta=50^\circ$ (red line). The values are normalized by $u_{\rm rms}^2k_{\rm f}$. Right panel: $\alpha=-\frac{1}{3}\tau_{\rm c}\overline{\boldsymbol{\omega}\cdot\boldsymbol{u}}+\frac{1}{3}\tau_{\rm c}\overline{\boldsymbol{j}\cdot\boldsymbol{b}}/\overline{\rho}$ at $\theta=70^\circ$ (black line) and $\theta=50^\circ$ (red line). The dotted lines indicate the same as above, except in the southern hemisphere where it has the opposite sign. α is normalized by $u_{\rm rms}$. The dashed lines represent the surface (r=R) and the zero line.

without corona. In forthcoming work, we will study the mean magnetic field structure and differential rotation for different rotation rates and investigate the cause of equatorward migration in more detail; see Warnecke *et al.* (2013) and Käpylä *et al.* (2013).

References

Brown, B. P., Browning, M. K., Brun, A. S., Miesch, M. S., & Toomre, J. 2010, ApJ, 711, 424

Brown, B. P., Miesch, M. S., Browning, M. K., Brun, A. S. & Toomre, J. 2011, ApJ, 731, 69

Brun, A. S., Miesch, M. S., & Toomre, J. 2004, ApJ, 614, 1073

Dikpati, M., & Charbonneau, P. 1999, ApJ, 518, 508

Ghizaru, M., Charbonneau, P., & Smolarkiewicz, P. K. 2010, ApJL, 715, L133

Gilman, P. A. 1983, ApJS, 53, 243

Käpylä, P. J., Korpi, M. J., & Tuominen, I. 2006, AN, 327, 884

Käpylä, P. J., Korpi, M. J., Brandenburg, A., Mitra, D., & Tavakol, R. 2010, AN, 331, 73

Käpylä, P. J., Mantere, M. J., Guerrero, G., Brandenburg, A., & Chatterjee, P. 2011, A&A, 531, A162

Käpylä, P. J., Mantere, M. J., & Brandenburg, A. 2011, Astron. Nachr., 332, 883

Käpylä, P. J., Mantere, M. J., & Brandenburg, A. 2012, ApJL, 755, L22

Käpylä, P. J., Mantere, M. J., Cole, E., Warnecke, J., & Brandenburg, A. 2013, ApJ submitted, arXiv:1301.2595

Kitchatinov, L. L. & Rüdiger, G. 1999, A&A, 344, 911

Kitchatinov, L. L. & Olemskoy, S. V. 2012, Solar Phys., 276, 3

Miesch, M. S., Brun, A. S., & Toomre, J. 2006, ApJ, 641, 618

Mitra, D., Tavakol, R., Brandenburg, A., & Moss, D. 2009, ApJ, 697, 923

Warnecke, J., & Brandenburg, A. 2010, A&A, 523, A19

Warnecke, J., Brandenburg, A., & Mitra, D. 2011, A&A, 534, A11

Warnecke, J., Brandenburg, A., & Mitra, D. 2012a, JSWSC, 2, A11

Warnecke, J., Käpylä, P. J., Mantere, M. J., & Brandenburg, A. 2012b, Solar Phys., 280, 299

Warnecke, J., Käpylä, P. J., Mantere, M. J., & Brandenburg, A. 2013, ApJ submitted, arXiv:1301.2248